Damage Prevention Training 2023

EXCAVATOR SAFETY BY: NEW JERSEY UTILITIES





Mission

Our mission is to promote education and awareness and foster a partnership with all of you to help protect our infrastructure, your companies and our communities.



It's The Law & It's Free!

- ➤ In New Jersey it's illegal to dig anywhere in the state without first calling for a markout.
- Calling 811 or 1-800-272-1000 gets your utility lines marked and helps protect you from potential injury and unnecessary expense.



Know what's **below**. **Call** before you dig.

It's the Law!

Hours for the NJ One Call Center

Contact the NJ One Call Center 7 days a week, 24 hours a day, any day of the year.



One Call:
811 or 800-272-1000
ITIC & Fax
www.nj1-call.org

Who Should Call the NJ One Call Center?

"Excavate" or "excavation" or "demolition" means any operation in which earth, rock or other material in the ground is moved, removed or otherwise displaced by means of any tools, equipment or explosive

Up to and Including:

- ▶Planting a Tree
- > Mailbox
- ➤ Fencing & Dog Fence
- ➤ Sidewalks, Curbs
- ➤ Moving Dirt
- ▶ Pest Control
- ➤ Sprinkler
- ➤ Stump Removal
- ➤ Roadway Signs/Real Estate Signs

- **Excavation**
- ➤ Demolition
- ▶Road Milling/Paving
- ▶Paving
- Driveways
- ➤ Drainage
- ➤ Sewer or Water
- ➤ Utility





Ways to Call in or Process Markout Requests

Call 811 or 1-800-272-1000

➤ Speak directly with a customer service representative

Remote Entry (ITIC)

➤ Your company can enter their request using the web service known as ITIC (for "Internet Ticketing"). User will have a secure login using their email address, pass code and training. Please e-mail them at NewJerseyITIC@occinc.com for your pass code.

Fax

➤ Using the New Jersey One Call form. See fax locate agreement form and fax form that must be used to submit your request on web site at www.nj1-call.org





What Type of Ticket Does the NJ One Call Center Process?

Routine:

➤ Must wait 3 business days for a markout. Begin digging within 10 business days. Tickets expires in 45 business days.

Update:

➤ Reason to update your routine ticket, mismarked & not marked Underground Facilities.

Emergency:

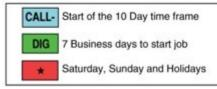
Any condition constituting a clear and present danger to life, health or property caused by the escape of any material or substance transported by means of an underground facility or interruption of a vital communication or public service that requires immediate action.





TIMEFRAME MATRIX

MON.	TUES.	WED.	THUR.	FRI.	SAT.	SUN.	MON.	TUES.	WED.	THUR.	FRI.
CALL-	MARKOUT	MARKOUT	MARKOUT	DIG							
	CALL-	MARKOUT	MARKOUT	MARKOUT	DIG						
		CALL-	MARKOUT	MARKOUT	*	*	MARKOUT	DIG			
			CALL-	MARKOUT	*	*	MARKOUT	MARKOUT	DIG		
				CALL-	*	*	MARKOUT	MARKOUT	MARKOUT	DIG	
					CALL-	CALL-	CALL-	MARKOUT	MARKOUT	MARKOUT	DIG
					*	CALL-	CALL-	MARKOUT	MARKOUT	MARKOUT	DIG
CALL-	MARKOUT	HOLIDAY ★	MARKOUT	MARKOUT	DIG						
	CALL-	MARKOUT	HOLIDAY*	MARKOUT	*	*	MARKOUT	DIG			



- Contractors option to dig on Saturday, Sunday or Holiday once ticket is valid
- * Saturday, Sunday and Holidays do not count in three business days allowed for markout
- Any request received at One-Call Center on a Saturday, Sunday or Holiday is considered requested the next business day

New Jersey State Holidays New Year's Day Martin Luther King Jr. President's Day Good Friday Memorial Day

Juneteenth

Independence Day

Labor Day

Columbus Day

Election Day Veteran's Day Thanksgiving Day Christmas Day

Before Contacting the NJ One Call Center:

- 1. County
- 2. Municipality
- 3. Address
- 4. Nearest Intersection
- 5. Other Intersection
- 6. Type of Work
- 7. Extent of Work
- 8. White Painted Area
- 9. Who are you working for
- 10. Excavator or Homeowner's Information



New Jersey One Call System Transmit: Date: 02/16/23 At: 14:08 PSCE = PSE&G ELECTRIC Start Date/Time: 02/23/23 At 00:01 Start By Date: 03/03/23 Expiration Date: 04/24/23 **Location** Information: County: MIDDLESEX Subdivision/Community: Street MAIN ST Municipality: WOODBRIDGE Nearest Intersection: ST JAMES AVE Other Intersection: OAK AVE Type of Work: SEARCH AND REPAIR GAS LEAK Block: Lot: Depth: 7FT Extent of Work: CURB TO CURB. CURB TO ENTIRE PROPERTY. CURB TO 25FT BEHIND OPPOSITE CURB. Remarks: Working For Contact: JAMES SKELLINGER Working For: Address: City: Phone: Excavator Information: Caller: JAMES SKELLINGER Phone:

Excavator: Address: City: Phone: Ext:

Cellular: Email End Request Fax:

NJ One Call Markout Ticket

ROUTINE TICKET 10

```
Transmit: Date:
= ALGON/TEXAS EASTERN GAS T AM2 = AT&T CORP
BAN = VERIZÓN
                         BUK = BUCKEYE PARTNERS
CC7
     = COMCAST CABLEVISION OF NE CCP = CROWN CASTLE
EG1 = ELIZABETHTOWN GAS COMPANY IPMF1 = PENTA COMMUNICATIONS
JOB801 = JOB 8. LLC.
                          LKT = CENTURYLINK
MCI = MCI
                       MFR = ZAYO GROUP
Underground Facility Operators Notified:
Start Date/Time: 01/03/23 At 09:00
Start By Date : 01/03/23
                           Expiration Date: 2/24/23
Location Information:
County: MIDDLESEX
                      Municipality: WOODBRIDGE
Subdivision/Community: AVENEL
Street:
            100 US HWY 1
Nearest Intersection: RANDOLPH AVE
Other Intersection: PRODUCTION WAY
Lat/Lon:
Type of Work: EMERGENCY - SEARCH/REPAIR GAS LEAK
Bĺock:
                       Depth: 5FT
       Lot:
Extent of Work: CURB TO ENTIRE PROPERTY.
Remarks:
 Working For Contact:
Working For
Address:
City:
Phóne:
Excavator Information:
Caller:
Phone:
Excavator:
Address:
Citv:
Phone:
Cellular:
```

Emergency Markout Ticket

Email:

NJ One Call

Positive Response

Once the facility operator or locating company performs the locate, you will receive a positive response, provided an email or fax have been given during the initial call. This notification will let you know what facilities are marked or cleared. It will also show you who has not responded as of the email or fax date. On Emergencies you will see a new <u>Dispatched</u> feature. <u>Remember you still will not be able to dig until your start dig date.</u>

Ticket Number:230030728

Location: 100 US HWY 1, WOODBRIDGE, NJ

As of 01/02/23 9:00 AM EST, participating facility owners have responded to

Ticket Check as follows:

District Code Status

VERIZON Clear/No conflict

PENTA COMMUNICATIONS Marked

MCI = MCI Not yet responded
AGT = ALGON/TEXAS EASTERN GAS Not yet responded

EG1 = ELIZABETHTOWN GAS Dispatched (Emergencies only)

What Do the Colors Mean?



Things to Know:

- Call 3 business days ahead, but not more than 10 business days
- All excavators must have their own markout request
- ➤ Must provide physical location of dig site not postal address
- Excavators must verify their location, dig date and have copy of request (ticket) on site
- Excavation must begin 10 business days or request (ticket) is no longer valid
- Excavator must protect and preserve marks until no longer necessary





Things to Know:

- ➤ Plan the excavation or demolition with reasonable care to avoid damages
- Support and protect facilities from traffic and other hazards
- Request (ticket) expires in 45 business days
- If your project will extend past 45 business days you must call for a new markout for the project to continue



QUIZ

- ➤ How many days after calling 811 to request a utility markout can you start digging?
 - ➤ 3 BUSINESS Days
- ➤ If I see marks on the ground do I still need to call 811?
 - ➤ Yes, all excavators need their own VALID markout request.
- ➤ What color are the electric markouts?
 - **≻**Red

Who Marks the Lines?

- The utility companies are responsible to mark out their facilities or lines
- ➤Often, they will hire a third party to do their markouts
- ➤ Privately owned facilities (after the meter) are the responsibility of the property owner



How Lines are Marked

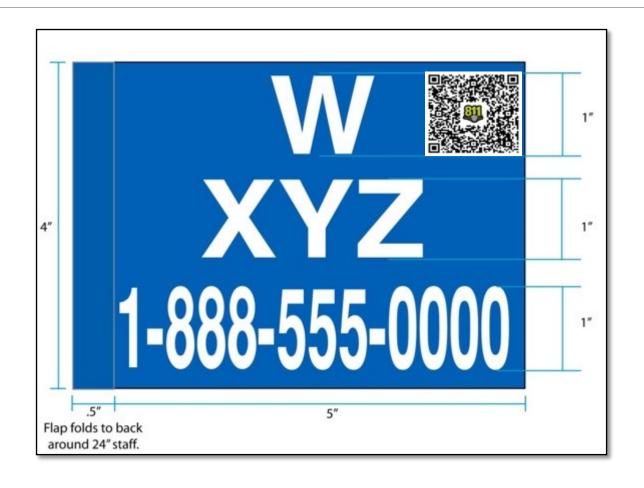






4.Stakes

Flag Standards N.J.A.C. 14.2-5.2

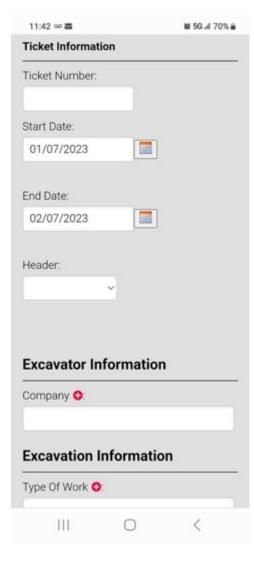






NJ ONECALL NEW QR CODE






White Paint Area

N.J.S.A. 14:2-3.2 Notice of intent to excavate — contents, perimeter marking

(c) Where appropriate to clearly identify the site of a planned excavation or demolition, an excavator or responsible contractor may choose to mark the perimeter of the site in white, prior to notifying the One Call Center. White perimeter marking is encouraged in order to minimize unnecessary marking and locating by the underground facility operators.





For example – use marking to indicate small sites, nonlinear excavations, and spot excavations such as a soil borings, mailboxes, sign posts, or tree planting.



Unmarked Lines

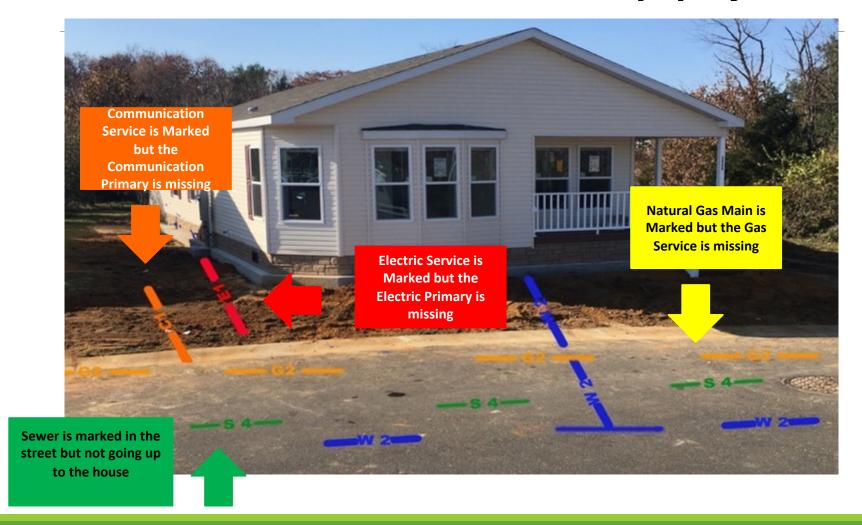
What should I do if there are visible signs that a utility is in my work area and it was not marked?

Call the NJ One Call Center with your original ticket number and advise the customer service representative of the company that did not mark out.

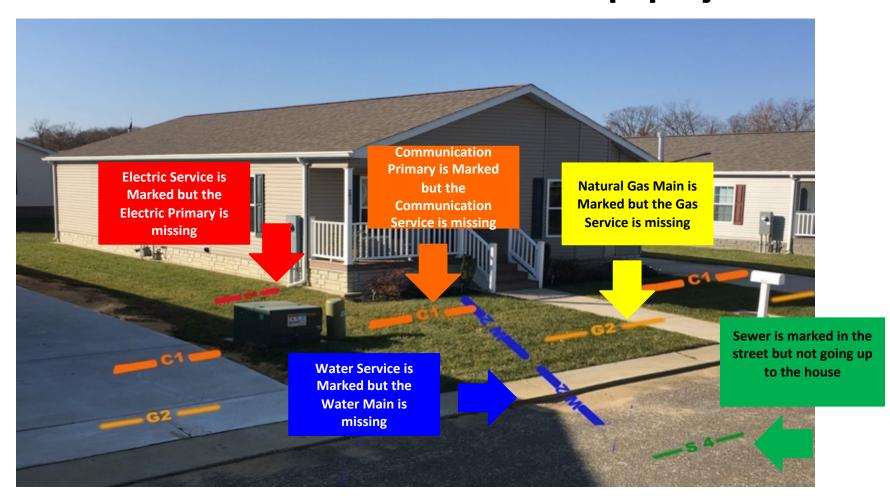


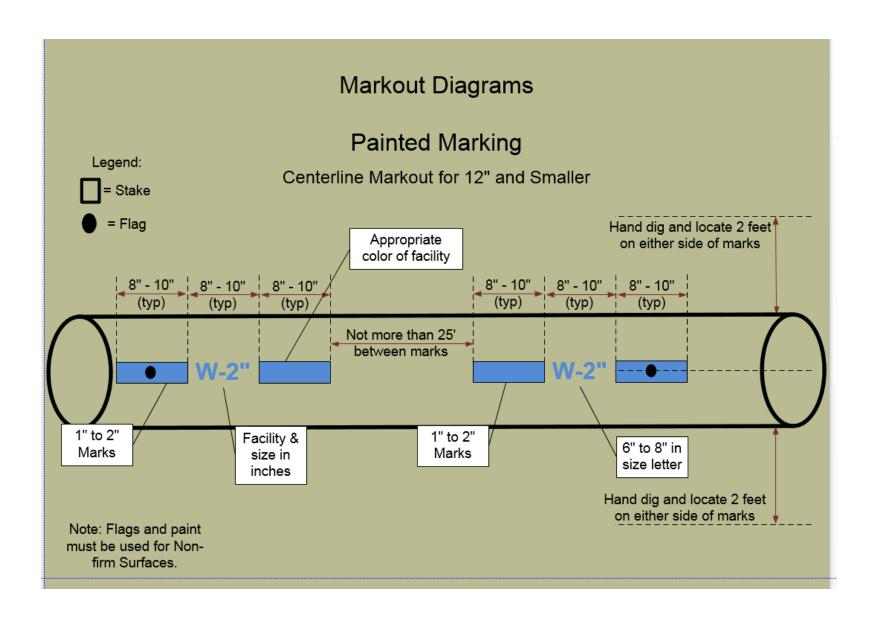


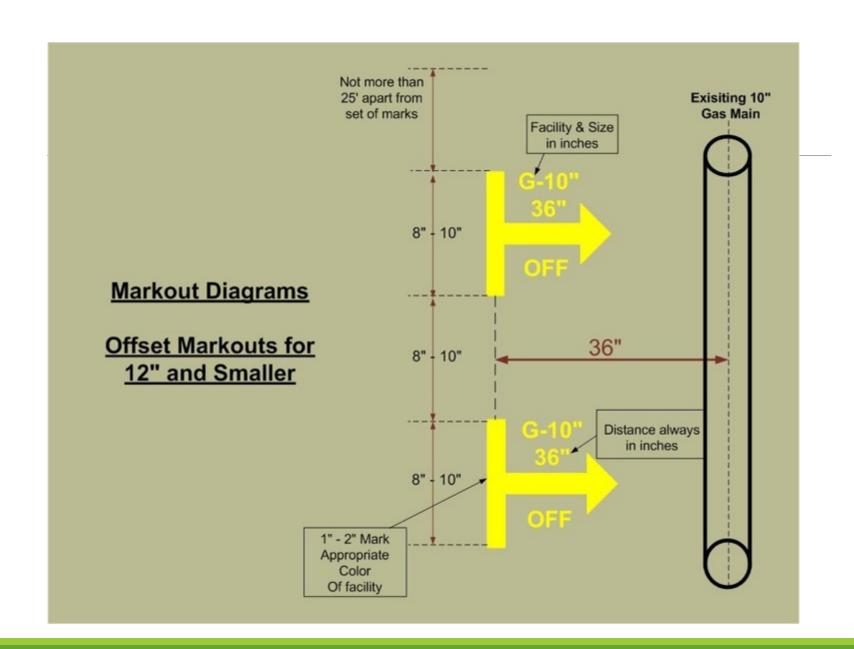
What's Missing? Ticket for curb to curb and curb to entire property

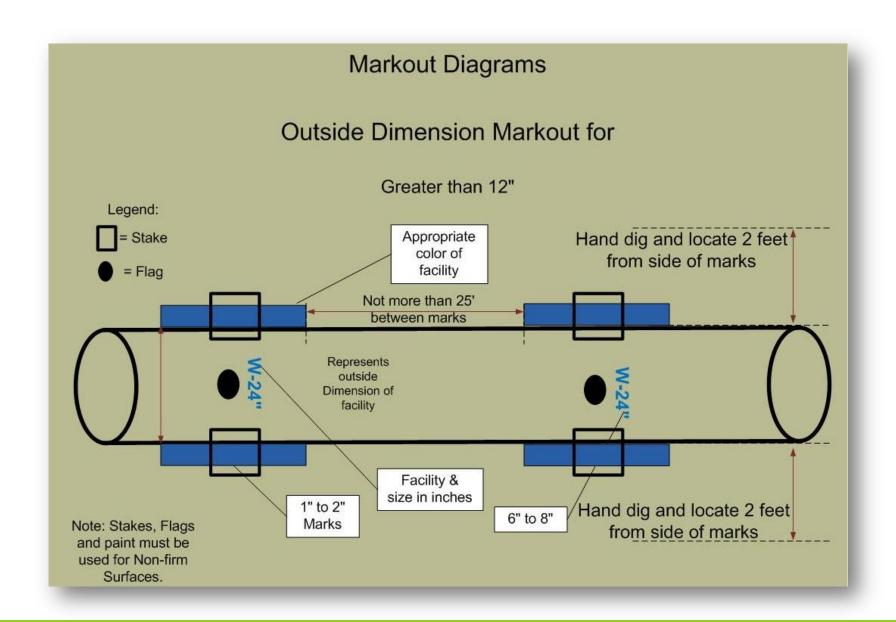


What's Missing? Ticket for curb to curb and curb to entire property









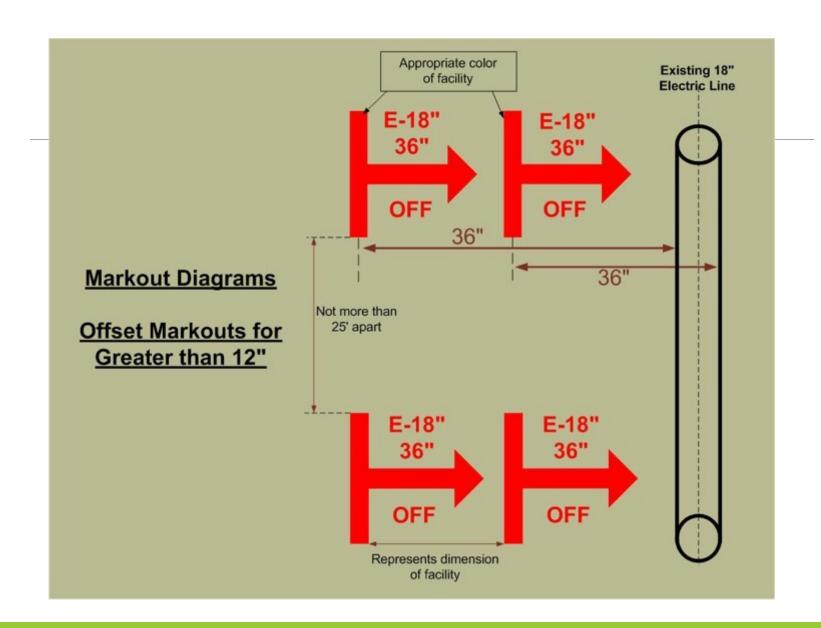


Table B Infrastructure Material

ile - Butadiene - Styrene
Cement Pipe
ortar Coated
ortar Lined
l Metal Pipe
l Plastic Pipe
Vood Duct
ity Polyethylene
ile Duct
nduit or pipe)
Concrete Box
Concrete Pipe
Fiberglass
der Concrete Pipe
lay Pipe

MATERIAL CODES













Transmission Line Markers







Damage to a High Pressure Gas Main

On June 7, 2010, at 2:40 p.m., a **truck-mounted power auger** operated by C&H Power Line Construction (C&H) **struck and punctured a 36-inch-diameter natural gas transmission pipeline** operated by Enterprise Products Operating, LLC (Enterprise). C&H, a contractor working for Brazos Electric (Brazos), was using the auger truck to dig holes for the installation of new electric service utility poles. The natural gas ignited and **killed the auger operator and burned six workers**, who were transported to a nearby hospital for treatment. The pipeline had a maximum allowable operating pressure (MAOP) of 1,051 pounds per square inch, gauge (psig) and was operating at 950 psig at the time of the accident. **Total property damage and clean-up costs were estimated to be \$1,029,000**.







Excavator Responsibilities to Ensure Public Safety

Take the following actions:

- > Hand dig within two feet of the marks to locate facilities
- ➤ With open trench and during backfilling operations, facilities must be supported and protected from damage
- Immediately report damages to natural gas, liquid petroleum or any hazardous liquid facilities to 911
- ➤ In addition, all damages to facilities must be reported to facility operator and/or NJ1Call 811









If a Homeowner or Excavator causes or discovers any damage to pipes carrying natural gas, liquid petroleum or any hazardous liquid:

- 1. Call 911 and
- 2. Report damage to underground facility operator
- Call 811 or 1-800-272-1000 the NJ One Call Center.

N.J.A.C. 14:2-3.6





Underground Facilities: One Call Damage Prevention System

Underground facility operator, responsibilities; underground facility markings

N.J.A.C. 14:2-4.4 G

Each operator of an underground facility that handles natural gas or hazardous liquids shall submit a "hits report" listing any damage, emergency or One Call incident involving the operator's natural gas or hazardous liquids facilities. The report shall be submitted to the Board by the close of business on Tuesday of the week following any two-week period in which any such damage, emergency or One Call incident has occurred.





Supporting Facilities

- Facilities that are exposed or in the dig area must be supported and protected
- Shoring or shielding to keep soil from caving in or collapsing should be used to protect the facilities
- ➤ Good backfill practices and proper compaction are required to ensure underground facilities are not damaged as soil settles.
- If underground facilities are undermined during excavation, soil above the facilities should be removed to reduce the weight on the facility.
- At all times throughout the course of an excavation or demolition, an excavator shall also provide adequate physical support of all underground facilities on the site.





Hand Digging

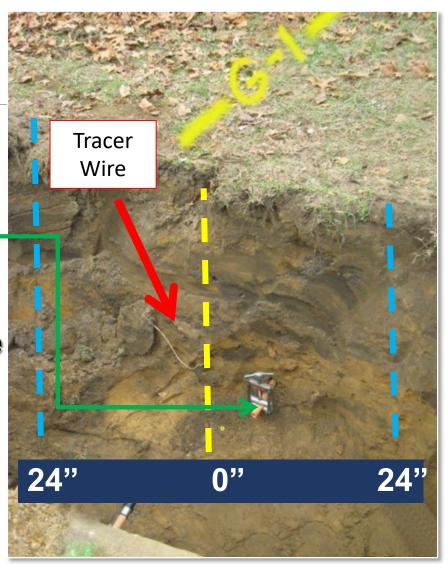
Excavators must hand dig and locate facilities within 24 inches of marks before operation of any mechanized equipment



Reason for Hand Digging

Gas line

- Markout paint = 0"
- Hand dig with care area =24" each side of the outer wall of the facility



Hand Dig and Locate Within 2 Feet

Markouts are not just for backhoes. They are also needed when driving augers, pegs or stakes.









QUIZ!

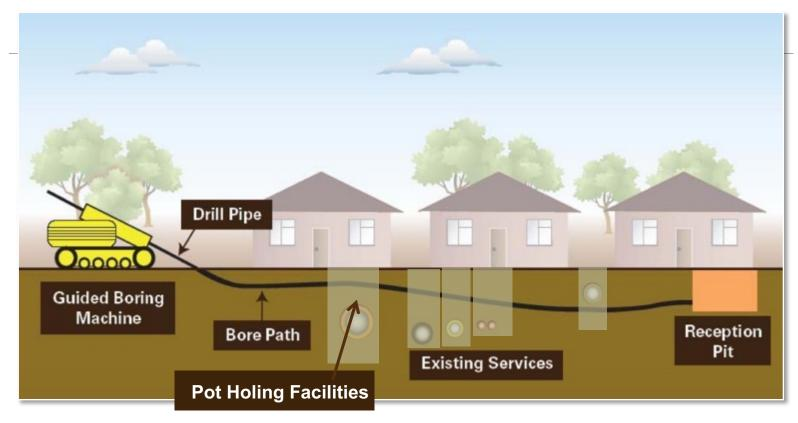
- True or False: Facilities only need to be supported in the beginning of an excavation?
 - False! Facilities must be supported and protected from damage throughout the course of the excavation
- True or False: Once a gas facility has been damaged, the excavator must notify the facility operator first.
 - False! The excavator's first call must be to 911.
- True or False: It is a suggestion to hand dig and locate facilities within 24 inches of marks before operation of any mechanized equipment
 - False! It is the law.

Trenchless Technology

- Dig Test Holes and verify facility locations when using trenchless technology (drills, pneumatic moles, etc.)
- ➤ Utilities which are being crossed must be exposed during drilling and pullback operations
- ➤ When drilling parallel to a facility, test holes should be made every 25 feet or so to verify location



Trenchless Technology



What is a Cross Bore?

- The unintended installation of a utility line by trenchless construction methods which damages an existing utility.
- These unintended pipe intersections might go undetected for YEARS without causing a problem.



Drill



Mole











Gas Pipe Bored Through a Sewer

- ➤ Can go undetected for decades
- ➤ Resulting blockages can be easily mistaken for roots
- ➤ Gas cross bore breach can quickly fill a house with gas (minutes)



Blockage



Common Fix



Possible Result

Gas Pipe Bored Through a Sewer

September 2015, Waxahachie, Texas



What if You Suspect a Gas Leak

Remember the three important signs to identify a potential gas leak - Look, Listen & Smell:

- ➤ LOOK for dirt blowing into the air, persistent bubbling in standing water or discolored or dead vegetation around the pipeline area.
- **►LISTEN** for any unusual hissing or roaring sound.
- ➤ **SMELL** an odor that smells like rotten eggs. It's important to note that we should not rely on our sense of smell alone to detect a leak. Odorant fade, or loss of odorant, can occur in natural gas piping.





What to Do if You Smell Gas

- >Immediately Call 911 and the local gas company
- ➤ Stop work and evacuate the area
- Safely shut down equipment within the immediate area
- Do not create a spark or ignition source
- If the gas leak is at or near a building foundation, consider evacuating the building
- Do not attempt to extinguish a natural gas fire
- ➤ Do not try and fix the damaged facility
- > Do not shut off valves for any reason





Altered and Damaged Pipe









Properties of Electricity

Current Flow Effect

- ➤ A 7.5 Watt lamp operating at 120 volts draws 62.5 milliamp (mA) of current flow
- ➤ Milliamp (mA) = 1/1000 Ampere

1 – 5 mA	Tingle
5 – 10 mA	Shock
10 – 50 mA	Painful Shock
OVER 50 mA	Loss of Muscle Control, Loss of Breathing, and Heart Functions, and Possible Fatal Shock

What to Do When Electric Facilities are Exposed or Damaged

- ➤ Immediately call the facility operator and NJ1Call, and stop work
- ➤ Warn all persons that the ground and any object near the dig area may be energized
- Excavation operator should remain on the mechanized equipment









What to Do When Electric Facilities are Exposed or Damaged

- >Do not touch the excavating equipment, structures or materials near the point of contact
- ➤ Do not resume work or evacuate excavating equipment until the facility operator has deemed the area safe
- ➤If immediate evacuation from the excavating equipment is required jump, do not step, clear of the equipment and land on both feet
- Move a safe distance away (+25 feet) using short hops or shuffling steps- do not take normal walking steps

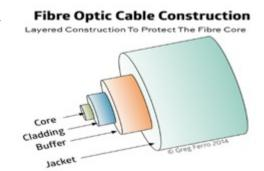


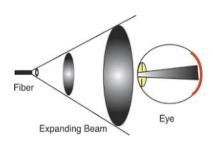




What to Do When Fiber Optic Facilities are Exposed or Damaged

- A beam of infrared laser light travels through a glass fiber at the core of the cable.
- Telecommunications lasers are not strong enough to damage skin or material.





- Lasers can cause damage to the eyes if handled carelessly.
- Infrared lasers aren't visible to the naked eye and do not trigger the natural reflex to blink or to look away.
- NEVER LOOK DIRECTLY INTO THE FIBER
- If a fiber is damaged, stop work immediately, secure the site, call 811 and/or the utility owner designated to the ticket.
- Fiber optics damages are expensive to repair

What to Do if You Damage Water or Sewer Facilities

- Immediately call the facility operator and NJ One Call
- Stop work and evacuate the area; leaking water can quickly fill and collapse a trench
- ➤ Move carefully around trenches with wet walls
- Do not operate or close valves to stop flooding
- ➤ Be careful of leaking high pressure water lines
- Sewer gas is flammable; do not create an ignition source
- ➤ Avoid contact with sewer wastewater
- ➤ Do not try and fix the damaged facility







What to Do if You Damage Communication Facilities

- ➤ Immediately call the facility operator and NJ One Call 811
- ➤ Stop work immediately and secure the area
- ➤ Do not view or stare into broken or severed fiber optic cables
- ➤ Do not attempt to handle cables as they may be in contact with a power cable







Utility Damages – Societal Impacts

If You Do Not Call:

- ➤ Potential loss of life and property damage (public, excavators and first responders)
- Loss of service, potentially to critical facilities
- > Evacuation of structures
- ➤ Disruption to travel (motor vehicles, buses, trains)
- First Responder (costs and time)
- ➤ Construction delays

- ➤ You do not know what is underground, which places life, health and property at risk
- ➤ You are in violation of state and federal law subject to civil and criminal penalties
- ➤ You will be held 100% liable for damages and lost revenue to damaged facilities



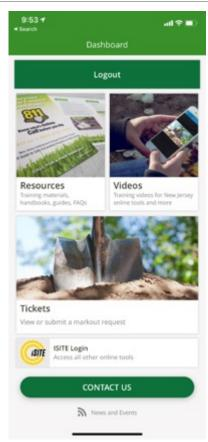


QUIZ!

- ➤ What is the unintended installation of a utility line by trenchless construction methods which damages an existing utility?
 - Answer: A Cross Bore
- ➤ What are the three ways you can detect a gas leak?
 - Answer: See, Smell, Hear
- True or False: Sources of ignition are safe in the presence of Sewer Gas?
 - Answer: False! Sewer gas is flammable

NJ ONE CALL APP.

➤NJ One Call Mobile App — Now Available!



BE ON THE LOOKOUT FOR MORE!





Contact New Jersey One Call Center

New Jersey One Call Center 1 Corporate Place South, Suite 150 Piscataway, NJ 08854

www.nj1-call.org

Admin Office: 732.394.3000

Admin Fax: 732.394.3007

Markout Toll Free: 811 or 800.272.1000

Email: newjersey@occinc.com

Questions, Comments or Concerns?



Links for More Information

Atlantic City Electric	www.atlanticcityelectric.com
Elizabethtown Gas	www.elizabethtowngas.com
Jersey Central Power and Light Corporation	www.firstenergycorp.com
New Jersey Natural Gas	www.njng.com
Public Service Electric and Gas	www.pseg.com
South Jersey Gas	www.southjerseygas.com
United Water New Jersey	www.unitedwater.com
New Jersey One Call Center	www.nj1-call.org
New Jersey Board of Public Utilities	www.bpu.state.nj.us
Common Ground Alliance	www.commongroundalliance.com
New Jersey Common Ground Alliance	www.njcga.com
PHMSA Pipeline Safety Program	www.phmsa.dot.gov
OSHA	www.osha.gov